

Schindler 6200/6300 interior design Smart design for flexible functionality. Décor lines, colours and materials for your replacement elevator.



Choice of design


The Schindler 6200/6300 elevator unifies design and functionality in a way that makes passengers feel comfortable and safe. Combine styles, colours and options to suit your building. Carefully selected materials enhance the look and feel.



Three steps to creating a personalized ambiance:

- 1. Choose interior style set.
- 2. Combine wall and floor colours.
- 3. Add features such as operating panels, mirrors and handrails.

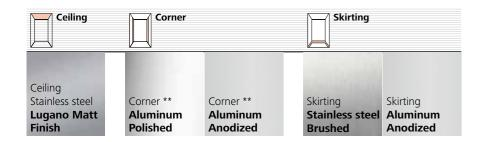
A great look always comes in style Car interior style sets



2

Saint Tropez Colourful and versatile

Walls unicolour/bicolour			
Laminate	Laminate	Laminate	Laminate
Mascara Red	Bologna Orange	Tangier Orange	Aswan Yellow
Laminate	Laminate	Laminate	Laminate
Palermo Purple	Capri Lemon	Suez Grey	Siena Brown
Laminate	Laminate	Laminate	Laminate
Cadiz Blue	Tahiti Green	Granada Metallic Platinum	Maribor Metallic Silver
Laminate	Laminate	Laminate	
Athens Grey	Milan Grey	Catania Light Grey*	





	and front		
Pain Rig a	ted a Grey	Stainless steel Lucerne Brushed	Stainless steel Lausanne Linen

Specifications, options and colours are subject to change. All cars and options illustrated in this brochure are representative only. The samples shown may vary from the original in colour and material.

* Only available for bicolour rear wall ** Corners available for 6300 only



Saint Tropez

exclusive to this line.




Line, Stainless steel Lugano Matt Finish Cadiz Blue Straight, Aluminum Brushed Aluminum Anodized Rubber speckled Light Grey



Laffitte Vibrant and sophisticated







Car door and front		
Painted Riga Grey	Stainless steel Lucerne Brushed	Stainless steel Lausanne Linen

Specifications, options and colours are subject to change. All cars and options illustrated in this brochure are representative only. The samples shown may vary from the original in colour and material.

** Corners available for 6300 only




Laffitte

Perfect for professional settings, this line's autumnal northern hues express everyday sophistication. The coloured laminates create a glossy effect and lend the car a distinguished feel.



Spot, Stainless steel Lugano Matt Finish Santorini White Straight, Aluminum Brushed Aluminum Anodized Rubber speckled Anthracite

San Marco Harmony and modernism



Ceiling	Corner		Skirting	
Ceiling Stainless steel Lugano Matt Finish	Corner ** Aluminum Polished	Corner ** Aluminum Anodized	Skirting Stainless steel Brushed	Skirting Aluminum Anodized

Floor				
Rubber	Rubber	Rubber	Rubber	Prepared
speckled	speckled	speckled	speckled	for customer
Black	Sand	Light Grey	Anthracite	supplied floor
Artificial granite	Artificial granite	Artificial granite	Artificial granite	
Black	Grey	Brown	Sand	

Car door and front		
Painted Riga Grey	Stainless steel Lucerne Brushed	Stainless steel Lausanne Linen

Specifications, options and colours are subject to change. All cars and options illustrated in this brochure are representative only. The samples shown may vary from the original in colour and material.



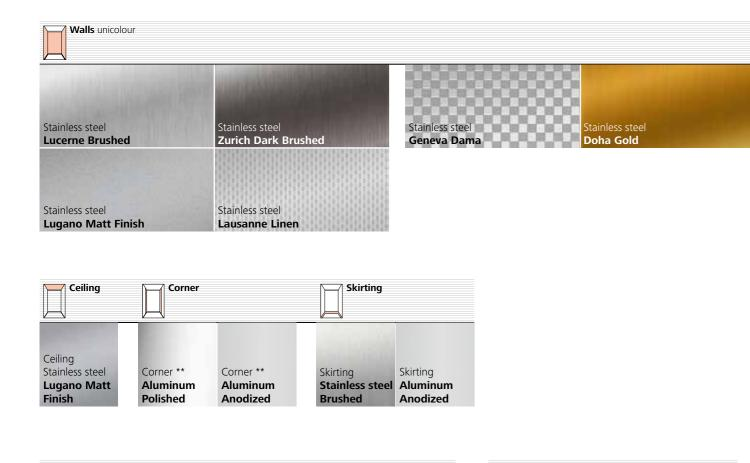
icial granite San

Style set:

ETF.

11 164

Park Lane Contemporary and durable



Floor				
Rubber	Rubber	Rubber	Rubber	Prepared
speckled	speckled	speckled	speckled	for customer
Black	Sand	Light Grey	Anthracite	supplied floor
Artificial granite	Artificial granite	Artificial granite	Artificial granite	
Black	Grey	Brown	Sand	

Car door and front		
Painted Riga Grey	Stainless steel Lucerne Brushed	Stainless steel Lausanne Linen

Specifications, options and colours are subject to change. All cars and options illustrated in this brochure are representative only. The samples shown may vary from the original in colour and material. and the second s Park Lane Captivating stainless steel sets the Park Lane line apart. Six different types of stainless steel are available, from bright brushed to gold, with patterns or without.

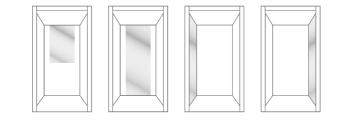
** Corners available for 6300 only



A perfect outfit with matching accessories Fixtures and options

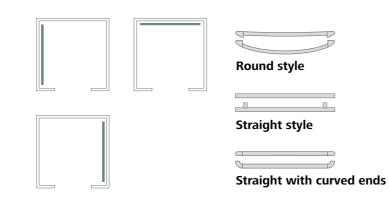
Mirrors

Mirrors always add a special sense of space to rooms and buildings. In order to give your car more appeal and depth, the side walls or the rear wall can be provided with a full-height or half-height safety glass mirror.



Handrails

Even though your elevator travels smoothly and with almost no sound, handrails convey a feeling of security. Round and straight or straight with curved ends handrails match the interior and shapes of your car and can be mounted to the side and rear walls. The following finishes are available for round and straight style handrails: Riga Grey, aluminum polished or brushed.

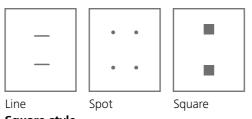


LED lighting

The LED lightings used in the Schindler 6200/6300 combine modern design with high energy efficiency. Compared to a standard light bulb LEDs have a life expectancy of up to 20 times while consuming less energy.

Curve Bracket

Round style









Characteristics and options





			Glass pa
			2 🔺
	Schindler		
			1 2 3 4 5 6 7 8 9 ★ 0 - ×< 4 ↔
	ų		Car operating 1. Car operating pa (10 digits) 2. Car operating pa (conventional ke
1	2	3	3. Nameplate 4. Key switch box
4	5	6	
7	8	9	
*	0	-	
> <	۵	< >	

s panel line



4


rating panels

ating panel

ating panel tional keypad)

Landing panels

- 5. Landing operating panel
- 6. Landing operating panel with key switch
- 7. Landing indicating panel



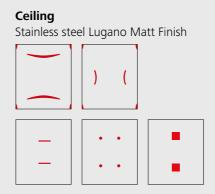






Libertà – personalize your elevator

Would you like to have different coloured walls or a combination of different styles? With the Libertà concept you can enjoy the possibility to create your own car. Choose the ceiling, add any colour from our décor lines and select your options.






* only available for 6300 and predefined car widths ** full height car operating panel available for 6300 only

Operating Panels** Stainless steel, push buttons



Glass, touch-sensitive

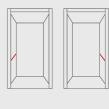


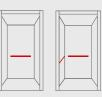
Glass Rear Wall* Full or half height



Handrails

Straight, straight with curved ends or curve $\boldsymbol{\vartheta}$ placement











Complement your elevator with appealing details Features and options

Comfortable operation

Do you need Braille-labeled buttons? Is restricted access essential for your building? Our features and options let you individualize your elevator to meet specific requirements. The possibilities are nearly endless.

Performance

Meet the daily demands of regular operation in your building, as well as any special requirements, thanks to our wide range of performance options.

Design

With the Schindler 6200/6300 you can easily complement your building's existing look and feel. Beyond visual considerations, the elevator's technical design possibilities ensure a seamless match.

Accessibility

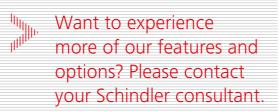
Schindler believes in access for all. Usability and user friendliness shaped our approach to accessibility options in the Schindler 6200/6300.

Security

Privacy and security can be critically important, especially in commercial buildings. Securely integrate your elevator into your overall building management concept via our related options.

Green

The environmentally friendly features of the Schindler 6200/6300 enable you to comfortably reduce your everyday energy consumption. This is technology for clean mobility.





Horizontal Car Operating Panel

Nameplate for Glass Car Operating Panel

Selected features and options


erformance		Accessibility	
	Group operation up to: three elevators for Schindler 6300,		Control options:
	two elevators for Schindler 6200		Pick-up collective (PI), single call w/call registration
	Single entrance *		Down-collective (KA), calls collected unidirectional
	Two sided entrance ¹		Collective-selective control (KS), calls collected bidirection
	Selective door opening		Car operating Panels (COP):
	Pre-opening of doors		Glass, touch sensitive with 10 button keypad layout
	Extended door opening time		(telephone style)*
	Telescopic opening doors (T2)*		Glass, touch sensitive with conventional keypad layout
	Center opening doors (C2 ¹ , C4)		up to 23 floors (-3 to 23)
	Folding car door (swing door on landing) ²		Stainless steel, mechanical push buttons with conventiona
	Overload detection and visualization in car*		keypad layout up to 23 floors
	Two-way communication with assistance center (Telealarm)*		Full height COP with mechanical push buttons ¹
	Embedded Tele Monitoring Alarm (ETMA)*		Horizontal COP with mechanical push buttons (EN81-70 compliant)
	Automatic car re-leveling		
	Automatic return of car to main floor		Second, vertical car operating panel opposite to main car operating panel ¹
	Manual evacuation to nearest floor *		Braille on all COP types
	Automatic evacuation to nearest floor		Door open/close and alarm button*
	Certified pit ladder		Position indicator
	Wireless Communication Gateway		Visual destination floor display for KS
	Remote monitoring and diagnostics		
	Automatic non-stop operation		Visual direction indicator (arrow)
	Car ventilator		Visual floor destination indicator (number) for KS
	Floor lighting control		Audible floor announcement
	Building management interface		Key switch
	Safety gear on counterweight for 1 m/s		Car emergency light*
esign			Induction loop for hearing devices
co.g.:	Rounded and Square interior style sets (Schindler 6200		Landing operating panels:
	without corners)		Glass, touch sensitive *
	Five ceilings with LED lighting		Stainless steel, mechanical push button
	Four décor lines (Saint Tropez, Laffitte, San Marco, Park Lane)		Visual call acceptance*
	Libertà concept: flexible interior design		Audible call acceptance *
	Car height up to 2,439 mm ¹		Visual direction indicator (arrows)
	Door height up to 2,300 ¹		Visual car position indicator (number)
	Prepared for customer-supplied floor < 13 mm		Key switch
	Prepared for customer-supplied floor $< 40 \text{ mm}^{-1}$		Fixtures: door frame mounted *
	Prepared for customer-supplied walls and ceiling ¹		Fixtures: wall mounted
	Additional weight allowance for local decoration ¹		Braille on mechanical push buttons
	Full-height, fixed width mirror		Light curtain protection on doors *
	Half-height, fixed width mirror		Light curtain protection on doors EN 81-70
			EN 81-70 compliance kit
	Nameplate for glass COP	Security	
	Nameplate for stainless steel COP		Emergency power operation
	LOP and LIP surface or flush mounted on door frame or wall		Reservation and restricted access to floors:
	Round handrail aluminum Riga Grey, Polished or Brushed		- via key switch
	Straight handrail stainless steel Riga Grey, Polished or Brushed		- via key card
	Straight handrail with curved ends stainless steel Riga Grey,		- via Pin Code (Glass COP 10 key pad)
	Polished or Brushed		Car call-by-key for parking floors
	Car door Riga Grey, stainless steel brushed or linen		Automatic return to main from parking floors
	Landing door Painted (RAL 7032)*		Penthouse: visitor pick-up control
	Landing door Stainless steel Lucerne Brushed		Fireman's control BR1 (EN81-73) w/interface
	Landing door Stainless steel Lausanne Linen		to fire protection system
	Landing and Car glass door ¹	<u> </u>	Alarm horn in car or in shaft
	Glass rear wall: half height ^{1,3}	Green	
	Glass rear wall: full height ^{1,3}		Regenerative PF 1 drive
	Low headroom		Automatic car light switch (on/off)*
	Low pit		Energy saving LED lighting *
			VOC free (Volatile Organic Compound)
			Lubrication free gearless drive *

² available for Schindler 6200 only

³ available for predefined car widths only

From the subway to the skyline Providing urban mobility

Mobility is an essential requirement in the world in which we live and work. Schindler stands for urban mobility and is recognized as a hallmark of quality and safety. Daily, over one billion people worldwide place their trust in Schindler products and services.



Trusted company

Dependability since 1874. Schindler provides urban mobility with elevators, escalators and services that are engineered for efficiency and sustainability. Our products are built to last and our expertise is based on:

- Swiss quality engineering
- More than 56'000 dedicated experts
- Network in over 100 countries, available 24/7

Professional services

Dedicated experts that provide seamless support. Schindler is a reliable partner for the development of buildings from planning and construction to daily operation, thus safeguarding their lifetime value. We understand the challenges of different building types from airports to residential properties. We collaborate with you on:

- Planning & traffic calculations
- Maintenance, Repair & Modernization services
- Customer & Diagnostic services

Smart solutions

Prepared for the future, made for purpose. Schindler technologies are engineered to optimally serve the requirements of users and buildings. We optimise transit management and service preventively with our maintenance methodologies.

- PORT transit management
- Schindler Direct monitoring & response service
- Schindler Dashboard online portal

Built-to-last. Always up-to-date.



Modernizing ensures safety, comfort and protects your investment in the long term. Schindler replaces whole systems or step-by-step, by replacing specific parts. Schindler can upgrade any installation to meet passenger needs and to comply with official regulations. Find more information on Schindler products: just scan the code with your mobile phone, using free QR code scanner software. This is pre-installed on your phone or easily downloadable for free.



Schindler Management Group Sales & Marketing El Zugerstrasse 13 6030 Ebikon Switzerland

Phone: +41 41 445 31 31 Fax: +41 41 445 39 11

www.schindler.com

This publication is for general informational purposes only and we reserve the right at any time to alter the product design and specifications. No statement contained in this publication shall be construed as a warranty or condition, expressed or implied, as to any product, its fitness for any particular purpose, merchantability, quality or shall be interpreted as a term or condition of any agreement regarding the products or services contained in this publication. Minor differences between printed and actual colours may exist.

Schindler Your First Choice.